

e-ISSN : 2541-2019 p-ISSN : 2541-044X

# The Development of Student Grades Information System at SDIT Using Waterfall Model

Adjat Sudradjat Universitas Bina Sarana Informatika Jakarta, Indonesia <u>adjat.ajt@bsi.ca.id</u>

Abstract - As one of the educational institutions, Sekolah Dasar Islam Terpadu (SDIT) must be able to perform the data processing of students' grades well, because it will be used as one of the clear and valid benchmarks to determine student achievement level as learners. The conventional processing system of students' grades requires a lot of time and effort for teachers and administrative staff to write down the marks in ledgers and report books, as well as to recapitulate student grades at the end of the semester. The manual processing of students' grades is also vulnerable to errors that come from inaccuracy in the process, thus affecting the accuracy of data and reduce the level of validity of information generated. The research uses waterfall method to discuss and develop of the student grades information system in Sekolah Dasar Islam Terpadu (SDIT) with the aim to provide convenience in processing the data and accelerate the making of reports of achievement of learning. The scope of discussion is to focus on the management of student personal data, student's grades data, student mutation data, to the results of learning achievements. The research results an application program that manages student grades with a reliable level of data accuracy, parents can obtain valid reports on student achievement, and SDIT stakeholders can receive strategic information for learning evaluation materials and determine future policy in school teaching and learning activities. The development of student grades information systems using waterfall method is able to overcome human errors, so the information generated is maintained its validity. The application can accelerate the student assessment process, so that the level of satisfaction of students, parents and SDIT Principal towards the final results of the learning process is better than before.

Keywords - Information System; Student Grades; Waterfall Method

## I. INTRODUCTION

The quality of superior human resources is an absolute requirement to advance the level of socioeconomic well-being of the community, and one of the important means is education. "A school is a formal education environment. It is said to be formal because in the school a series of planned and organized activities are carried out, including the activities of teaching and learning process in the classroom" (Winkel, 2009). "Schools must be able to look at the needs of varied students, the desires of different education staff, diverse environmental conditions, hopes of the people who entrust their children to schools so that they will be independent, and the demands of the workforce to obtain productive, potential and quality workers" (Mulyasa, 2011). In line with UU No. 20 Tahun 2003 Pasal 17 Sistem Pendidikan Nasional, Sekolah Dasar Islam Terpadu (SDIT) as one of the types of schools in the elementary education level must be able to become a good foundation for stepping on the level of junior high education. For this reason, SDIT must manage all activities of students. "Management of students generally is divided into four important activities, that is: acceptance of students, administration of students, recording of guidance and counseling, and recording of learning achievement" (Arikunto & Yuliana, 2008). One of benchmarks of the success of SDIT Students education is the learning achievement results reflected in all daily assignment scores and test scores. For this reason, student grades data must be





e-ISSN : 2541-2019 p-ISSN : 2541-044X

processed properly and managed in an integrated manner, so that the information released by the school in the form of reports on student achievement can be accounted for validity.

The student grades data processing system that is done conventionally requires a lot of time and energy for teachers and administrative staff to write down of student grades in leger and report books, and making recapitulation of student grades at the end of each semester. The manual process is also susceptible to errors that originate from inaccuracies during the process, thus affecting the accuracy of the data and reducing the level of validity of the information produced. Although it has used computers to process student grades data, spreadsheet applications such as Microsoft Excel have not been fully effective in helping, because the level of ability of teachers and administrative staff varies in using it. In addition, there are concerns if the file is damaged or lost when the computer has a problem.

The research describes the development of a computerized academic information system in Integrated Islamic Elementary School (SDIT) with a focus on the management of students' personal data, student grades, student mutations, and reports on learning achievement using desktop applications. The purpose of the study is to provide convenience when processing the data to the stage of making reports in a faster time and more accurate results. With the accuracy of the data that can be accounted for, the parents of students will obtain a valid report about the development of children's their learning achievements, and the SDIT Principal can use the report as strategic information for learning evaluation materials and determine further policies in learning and teaching activities in school.

The Researchers Dian Puspita and Eka Yuliana conducted a research on student grades processing at SDN 1 Jayasakti that are still run manually, and they managed to design an application program using visual basic to overcome problems that happen in the manual processes, such as difficulties in making reports, etc. The Users can process the student grades data easily and quickly with high degree of accuracy, and able to produce valid information. But, the designed system needs to be refined, because it runs only for single user and does not have the ability to backup data (Puspita & Yuliana, 2016).

The Researchers Emil Salim Posungge and Asmawati conducted a research about student grades processing at SMP 2 Bahodopi, and succeeded to develop the information system of student grades with a prototype method to overcome the problem of recording old grades and difficulty in finding previous grades. The application created using visual basic is proven to be able to accelerate the processing of student grades data, facilitate the search for existing data, and facilitate teachers in calculating student grades and making reports. But, the system does not provide data backup facilities, so it needs to be refined (Podungge & Asmawati, 2017).

The researcher Rino Ramadan conducted a research about student academic activities at SMK Kesehatan Via Medika, and succeeded in developing a web-based academic information system to process data of students, teachers, classes, subjects, teaching and student grades. The process of academic data was previously managed manually, so it requires a long time. The web-based application is proven to be able to accelerate the processing of academic data at SMK Kesehatan Via Medika, because the system has provided various facilities and automated processes that make it easier for users to run it. But the system built also does not provide data backup facilities, even though the information can be accessed online contains important academic data and must be well maintained (Ramadan, 2018).

## **II. LITERATURE REVIEW**

#### 2.1. Student Grades Information System

A system is a group of elements that are interconnected and responsible for the input process so as to produce output. If there is an element that does not contribute at all in a system, it is certain that the element is not part of the system in question (Paryati & Murya, 2008).

Based on the description above, a system has the following characteristics:

- 1. A system has a component or element called a subsystem.
- 2. Has a clear system boundary.
- 3. Has an outside system environment.
- 4. There is a system link.
- 5. Has input, process and output.
- 6. There are goals or objectives.

Information is data that has been converted into a meaningful and useful context for certain end users (O'Brien, 2006). Quality information has the following criteria:

#### 1. Accurate

Information must be free from errors and cannot or be misleading.

 Just in time The information provided or data at the recipient may not be late.





3. Relevant

This information has benefits for the wearer. An information system is said to be valuable if the benefits are more effective than the cost of income.

4. Complete

The information sent must be complete so as not to misunderstand.

Student grades information system is an information system designed to help teachers and administrative staff in processing student grades data with the application of desktop applications, so that the process of student assessment activities is easier, faster and with accurate results, so that the information that comes out can be accounted for validity to be conveyed to students and parents as reports on student achievement, as well as to school leaders as material for academic evaluation and as well as determining further policies in the process of learning and teaching in schools.

## 2.2. The Integrated Islamic Elementary School

UU No. 20 Tahun 2003 Pasal 17 Sistem Pendidikan Nasional, defines education as follows:

- 1. Elementary school education is an education level that underlies the level of secondary education.
- 2. Elementary school education in the form of elementary schools (SD) and Islamic elementary schools (MI) or other forms that are equal and junior high schools (SMP) and Madrasah Tsanawiyyah (MTs), or other forms of equal.

The concept of the Integrated Islamic Elementary School (SDIT) that emerged in the early period of 2000 was offered as an alternative solution to the restlessness of some Muslim communities who wanted an Islamic education institution committed to practicing Islamic values in a learning system in which not only general learning, but also Islamic religious education which is directly practiced in the process of learning and teaching, so the theory obtained in the classroom can be directly applied in everyday life. This concept is believed to be able to build quality education by integrating various components and forces that are expected to be able to give birth to competitive Indonesian humans and at the same time have high integrity and morality (Akhmad, 2016)

## 2.3. Unified Modelling Language

Unified Modeling Language is a language that has become a standard in the industry for visualizing, designing and documenting software (Yasin, 2012). According to (Yasin, 2012), several important types of UML diagrams are used to help design the system as follows:

#### a. Use case Diagram

Use case diagrams describe the functionality expected of a system. What is emphasized is "what" the system does and not "how". A use case presents interactions between actors and systems. Use case is a particular job, such as logging into the system, creating a shopping list and so on. A person or actor is a human entity or machine that interacts with the system to do work. Use case diagrams can be very helpful when we compile a system's requirements, communicate the design with the client and design a test case for all the features on the system.

b. Activity Diagram

Activity diagrams describe the various activities in the system that are being designed, how each flow starts, the decisions that may occur and how they end. Activity diagrams can also describe parallel processes that might occur in several executions. Activity diagrams are special state diagrams, most of which are actions and most transitions are triggered by the completion of the previous state (internal processing).

c. Component Diagram

Component diagrams describe the structure and relationships between software components, including dependencies between them. Component software is a module containing code, both containing source code and binary code, both libraries and executables, both of which appear at compile time, link time and run time. Generally, components are made up of several classes and/or packages, but can also be from smaller components. Components can also be interfaces, namely a collection of services provided by a component for other components.

d. Deployment Diagram

Deployment diagrams describe the details of how components are deployed in a system infrastructure, where components will be located (on what machine, server or hardware), how the network capabilities at that location, the specifications of server and other things physically.

## 2.4. Entity Relationship Diagram

Entity Relationship Diagrams (ERD) are graphical representations of data for organizations or for business areas, using entities as data categories and relationships for associations between entities (Hoffer, Ramesh, & Topi, 2011). ERD is a model of data representation and its relationship is clearly what will be used to build a database. Symbolic notations in the ERD (Fathansyah, 2007), including:





- a. Rectangle, declares the set of entities.
- b. Circle, declares Attribute (Attribute that functions as a key underlined).
- c. Rhombus, states the Association of Relations.
- d. The line, as a liaison between the Association of Relations with the Association of Entities and the Set of Entities with their Attributes.
- e. Relationship cardinality can be expressed by the number of branch lines or by the use of numbers (1 and 1 for one-to-one, 1 and N relations for one-to-many relations or N and N for many-to-many relations).

# **III. PROPOSED METHOD**

3.1. Data Collection Technique

Some data collection techniques that are used in this study are:

A. Observation

To observe directly on several Integrated Islamic Elementary Schools (SDIT), for getting a complete and clear picture of how to process and manage student grades data that has been going on.

#### B. Interview.

To conducted a question and answer session with the homeroom teacher and administration staff at SDIT who were directly involved in processing student grade data.

C. Library Study

To seeks and studies several books and other literature to underlie the theories that the author uses in this study.

## 3.2. System Development Method

The waterfall method is used in developing student grades information system for SDIT. The waterfall is a method that is widely used in the development of a software system. The waterfall is a basic process such as specification, development, validation, and representing it as different process phases such as requirements specifications, software design, implementation, testing and so on (Sommerville, 2011).

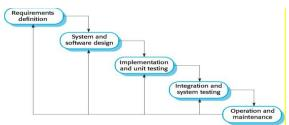


Fig 1. Phases in the Waterfall Method (Sommerville, 2011)

Based on the picture above, here is an explanation of the waterfall phases (Sommerville, 2011):

1. Requirements analysis and definition

Gathering needs in full is then analyzed and defined needs that must be met by the program to be built. This phase must be done in full to be able to produce a complete design.

2. System and software design

The design is done after the needs are completed in full.

3. Implementation and unit testing

Program design is translated into codes using predetermined programming languages. Programs that are built directly are tested in a unit manner.

4. Integration and system testing

Unification of program units is then tested as a whole (system testing).

5. Operation and maintenance

Operate programs in their environment and carry out maintenance, such as adjustments or changes because of adaptation to the actual situation.

# IV. RESULT AND DISCUSSION

#### 4.1. Definition and analysis of needs

Based on observations made at the Integrated Islamic Elementary School, the author defines and analyzes the needs of users, both teachers and administrative staff in the school of information systems to be developed, namely the SDIT student information system value must be able to manage students' personal data, class data, data of signatory officials, process of student grades, the process of moving classes, printing student data reports, class data reports, student grade data reports and database backup processes. With the addition of several Islamic religious subjects as a characteristic of Integrated Islamic Elementary Schools.

## 4.2. System and Software Design

Development of Student Values Information Systems in Integrated Islamic Primary Schools is documented in the following UML and ERD diagrams:



- 1. Use case Diagram
  - a. Use case of Administration Staff

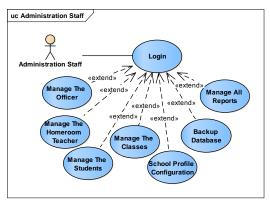


Fig 2. Use case of Administration Staff (Research Results, 2019)

- 2. Activity Diagram
  - a. Activity Diagram of Master Data Management

b. Use case of Homeroom Teacher

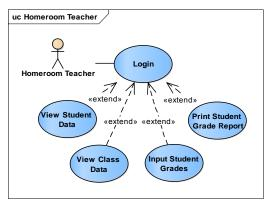


Fig 3. Use case of Homeroom Teacher (Research Results, 2019)

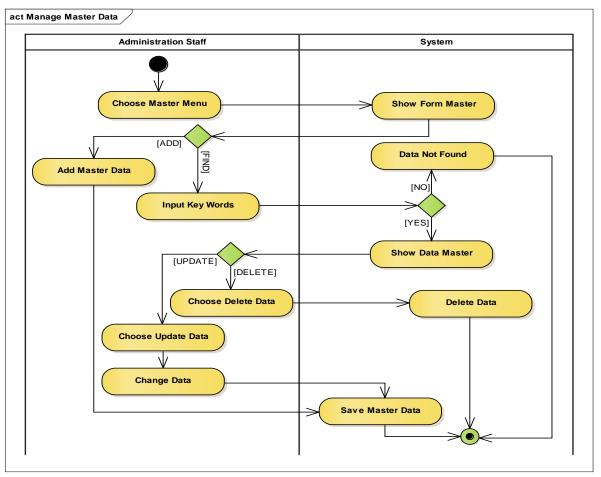


Fig 4. Activity Diagram of Master Data Management (Research Results, 2019)





b. Activity Diagram of Entry of Student Grade

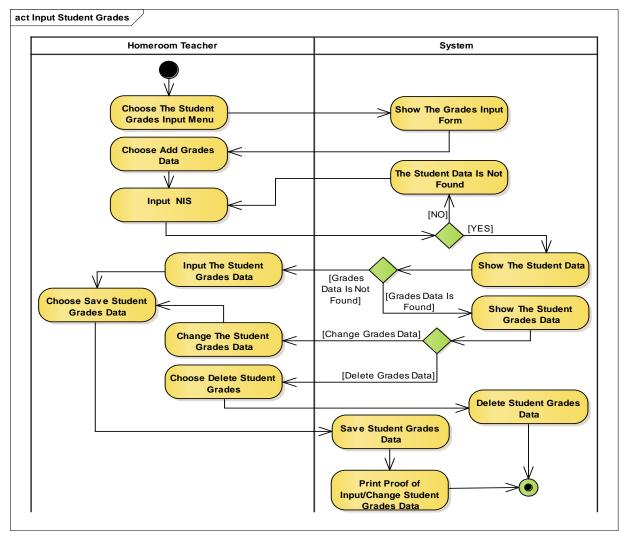


Fig 5. Activity Diagram of Entry of Student Grade (Research Results, 2019)

3. Component Diagram of SI SDIT Student Grades

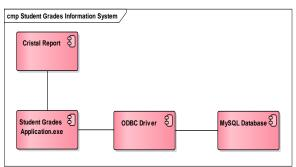


Fig 6. Component Diagram of SI SDIT Student Grades (Research Results, 2019) 4. Deployment Diagram of SI SDIT Student Grades

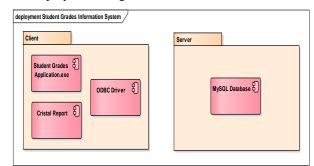


Fig 7. Deployment Diagram of SI SDIT Student Grades (Research Results, 2019)





## 5. Entity Relationship Diagram of SI SDIT Student Grades

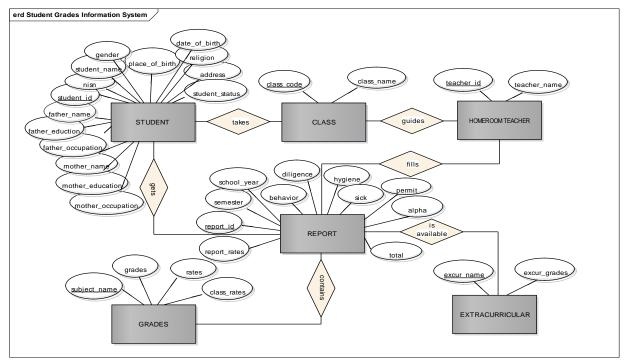


Fig 8. Entity Relationship Diagram of SI SDIT Student Grades (Research Results, 2019)

#### 4.3. Implementation

The Design of SDIT Student Grades Information System in the form of UML and ERD diagrams, then implemented into software applications with Visual Basic 6.0 programming language and MySQL database, so that administration staff and homeroom teachers as system actors can test the system and provide input on each module that has been created.

- a. Implementation of Interface Display
  - 1. Display Form of Login



Fig 9. Display Form of Login (Research Results, 2019)

2. Display Form of Main Menu for Administration Staff



Fig 10. Display Form of Main Menu for Administration Staff (Research Results, 2019)

3. Display Form of Main Menu for Homeroom Teacher



Fig 11. Display Form of Main Menu for Homeroom Teacher (Research Results, 2019)





4. Display Form of Class

Master Ke		tif SDIT	
KELAS :			
Tambah	KC	DE KELAS	-
Lamban	▶ 010	l I-A	
	0102	2 I-B	
Hapus	020	1 II-A	
	0202	2 II-B	
Tutup	030	1 III-A	_
Trop			

Fig 12. Display Form of Class (Research Results, 2019)

## 5. Display Form of Homeroom

:: Kelola Wali Kelas ::.									
	Master Wali Kelas Mengelola Data Wali Kelas Aktif SDIT								
Nip	:								
Nama	:								
Wali Kelas	: •								
NIP	NAMA WALI	KELAS							
Simpan	Ubah <u>H</u> apus	Batal							

Fig 13. Display Form of Homeroom Teacher (Research Results, 2019)

#### 6. Display Form of Student

4	Meng	elola Data Siswa SD						
a	ta Siswa-		Alamat	Siswa		Ayah		
NI	s	1	Alamat	1		Nama :		
NISJN : Nama Siswa :					Pekerlaan :	Pekeriaan :		
			Status	Status :			Pendidikan :	
Ke	slas	:	v	Tambah				
Jenis Kelamin : C Laki-laki O Perempuan				h		lbu	ibu	
				Ubah		Nama :	Nama :	
Tę	empat Lahir	:		Ha	rus	Pekerjaan :		
Ta	anggal Lahir	2 /25/2019	-	Tur	up			
Ag	zama	:				Pendidikan :		Ŧ
	nis	nisn	nm_siswa	jns_kelmn	tmpt_lhr	tgl_lhr	agama	alamat
,	11121003	0043714246	Ananda Ayatul Husna	ρ	Palembang	8/1/2006	Islam	JL 1 Gusti N
	11121004	0043715247	Anggun Naila Syafaah	Ρ	Jakarta	12/6/2000	Islam	JL Cempeda
	11121005	0043716248	isykarima Najihan	Ρ	Tangerang	4/6/2000	Islam	JL Mandala
_	06071001	9993877862	Abyan Abdul Jabbar	L.	Jakarta	6/27/1999	Islam	JL Wisata B

Fig 14. Display Form of Student (Research Results, 2019)

7. Display Form of Student Grade Input

Input Nilai Siswa Mengelela Nilai Siswa SUIT Untuk Raport  NIS I Mata Poljaven Augla	
No Mata Pelajazan Angka	m
No Mata Pelajazan Angka	
NTEN	
NISA Pendidikan Agama Islam	
Nama Siswa : 0	٦.
Kelas : Semester : 1 1 b. Agidah dan Akhlal: 0	-
c. Imu Figh	-1
Tahun pelajaran : 2019/2020 d. Sejarah Kebudayaan Islam 0	-1
2 Pendidikan Kewarganegaraan 0	-1
Kehadiran 3 Bahasa Indonesia 0	-1
Sakit : Kelakuan : 4 Bahasa Arab 0	1
Izin : Kerajinan : 5 Matematika 0	-1
Alpha : Kebersihan : 6 Itmi Pengetahuan Alam (IPA ) 0	-
7 Ilmu Pengetahuan Sosial (IPS) 0	-
Ekskul 0 Seni Budaya dan Keterampilan (SBK) 0	-
Nama Ekskul Nilai Grade 9 Pend. Jasmani, Olahraga dan Kesehatan 0	
Muatan Lokal	
2 10 a Kaligrafi 0	
3 b. Bahasa Inggris 0	
e. Paolikian Legtongan Hidop 0	1
d Membaca dan Mensila Al Qar'an D	
e Hapsim Qarian 0	
Juniah 0	
Simpan Hapus Keluar Rata-rata 0	1
	_

- Fig 15. Display Form of Student Grade Input (Research Results, 2019)
- 8. Display Form of Student Data Searching

	nis	nisn	nm_siswa	jns_kelmn	tmpt_hr	t <u>el_</u> hr	agama	alamat
1	11121002	0043713245	Ahmad Mustofa Najib	L	Bekasi	7/27/2011	Islam	JL Wibawa Mukti I
	11121003	0043714246	Ananda Ayatul Husna	Ρ	Palembang	8/1/2006	Islam	JL I Gusti Ngurah I
	11121004	0043715247	Anggun Naila Syafaah	P	Jakarta	12/6/2000	Islam	JL Cempedak IV N
	11121005	0043716248	isykarima. Najihan	P	Tangerang	4/6/2000	Islam	JL Mandala Wangi
	06071001	9993877862	Abyan Abdul Jabbar	L	Jakarta	6/27/1999	Islam	JL Wisata Bahari K
•								

- Fig 16. Display Form of Student Data Searching (Research Results, 2019)
- 9. Display Form of Student Grades Report

: Laporan Nilai Siswa Sl	DIT ::		
Kelas :	·		7 6
Nilai Per Siswa :		•	

Fig 17. Display Form of Student Grades Report (Research Results, 2019)





#### 10. Display Form of Backup Database

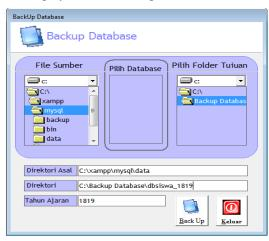


Fig 18. Display Form of Backup Database (Research Results, 2019)

#### a. Database Implementation

The dbGradesSDIT database is managed using the MySQL DBMS with table specifications as follows:

## 1. Table of Class

Table 1. The Specification of Class Table

Data Element	Acronym	Туре	Len	Info
Class Code	class_code	char	4	PK
Class Name	class_name	varchar	15	
Teacher ID	teacher_id	char	18	FK
	Element Class Code Class Name	Element     Acronym       Class Code     class_code       Class Name     class_name	ElementAcronymTypeClass Codeclass_codecharClass Nameclass_namevarchar	ElementAcronymTypeLenClass Codeclass_codechar4Class Nameclass_namevarchar15

Source : (Research Results, 2019)

## 2. Table of Homeroom Teacher

Table 2. The Specification of HomeroomTeacher Table

No	Data Element	Acronym	Туре	Len	Info
1	Teacher ID	teacher_id	char	18	PK
2	Teacher Name	teacher_name	varchar	50	

Source : (Research Results, 2019)

# 3. Table of Student

Table 3. The Specification of Student Table

No	Data Element	Acronym	Туре	Len	Info
1	Student ID	student_id	char	8	PK
2	NISN	nisn	char	15	
3	Student	student name	varchar	50	
5	Name	student_name	varcnar		
4	Gender	gender	varchar	9	

5	Place Of Birth	place_of_birt h	varchar	35	
6	Date Of Birth	date_of_birth	date	8	
7	Religion	religion	varchar	10	
8	Address	address	varchar	150	
9	Student's Status	student_status	varchar	15	
10	Father's Name	father_name	varchar	50	
11	Father's Education	father_educati on	varchar	20	
12	Father's Occupation	Father_occup ation	varchar	20	
13	Mother's Name	mother_name	varchar	50	
14	Mother's Education	mother_educa tion	varchar	20	
15	Mother's Occupation	mother_occup ation	varchar	20	
16	Class Code	class_code	char	4	FK

Source : (Research Results, 2019)

#### 4. Table of Report

Table 4. The Specification of Report Table

No	Data Element	Acronym	Туре	Len	Info
1	Report ID	report_id	char	14	PK
2	Semester	semester	varchar	2	
3	School Year	school_year	varchar	10	
4	Behavior	behavior	char	1	
5	Diligence	diligence	char	1	
6	Hygiene	hygiene	char	1	
7	Sick	sick	int	3	
8	Permit	permit	int	3	
9	Alpha	alpha	int	3	
10	total	total	int	3	
11	Report Rate	report_rates	int	3	
12	Student ID	student_id	char	8	FK
Course	Dagaama	h Results 201	0)	•	•

Source : (Research Results, 2019)

## 5. Table of Grade

#### Table 5. The Specification of Grade Table

No	Data Element	Acronym	Туре	Len	Info
1	Subject Name	subject_name	varchar	50	PK
2	Grades	grades	int	3	
3	Rates	rates	double	5.2	
4	Class Rates	class_rates	double	5.2	
5	Report ID	report_id	char	14	PK

Source : (Research Results, 2019)





#### 6. Table of Extracurricular

Table 6. The Specification of Extracurricular Table

No	Data Element	Acronym	Туре	Len	Info
1	Extracurr icular Name	excur_name	varchar	25	РК
2	Excur Grades	excur_grades	Int	3	
3	Report ID	report_id	Text	14	PK

Source : (Research Results, 2019)

#### V. CONCLUSION AND SUGGESTION

#### 5.1. Conclusion

Based on the results of the research that has been done, it can be concluded that the development of information systems of student grades can help overcome the problems that occur in Integrated Islamic Elementary Schools (SDIT). Administration Staff can manage the data of classes, homeroom, students and make reports quickly to the principal about the grades of SDIT students. Homeroom teachers can quickly and easily input the grades of students from the class they care for. Parents can obtain valid reports about the development of student learning achievements, and SDIT Principal can receive strategic information for learning evaluation materials and determine further policies in learning and teaching activities in schools.

The use of the SDIT student grades information system accelerates the student assessment process, so that the level of satisfaction of students, parents and SDIT Principal towards the presentation of the final results of the teaching and learning process is better than before.

#### 5.2. Suggestion

In line with the results of research and development, the need for online publication of the grades of SDIT students is increasingly important. Parents of students can monitor the progress of their children's grades quickly and directly through the internet, even though they cannot go to school and meet with their child's homeroom teacher. Further research is suggested to discuss the development of the SDIT student value information system based online, in order to be able to complement the parents' needs for fast and accurate information and can be accessed online.

## VI. **REFERENCES**

- Akhmad. (2016). Manajemen Sekolah Dasar Islam Terpadu. Jurnal Ilmu Pendidikan, 22(1), 1–8. https://doi.org/10.17977/JIP.V22I1.8638
- Arikunto, S., & Yuliana, L. (2008). *Manajemen Pendidikan* (1th ed.). Yogyakarta: Aditya Media.
- Fathansyah. (2007). *Buku Teks Komputer Basis Data* (4th ed.). Bandung: Informatika.
- Hoffer, J. A., Ramesh, V., & Topi, H. (2011). *Modern Database Management* (10th ed.). New Jersey: Prentice Hall.
- Mulyasa, E. (2011). *Menjadi Kepala Sekolah Profesional* (11th ed.). Bandung: PT Remaja Rosdakarya.
- O'Brien, J. A. (2006). *Pengantar Sistem Informasi: Perspektif Bisnis dan Manajerial* (12th ed.). Jakarta: Salemba Empat.
- Paryati, & Murya, Y. (2008). *Sistem Informasi*. Yogyakarta: Penerbit Ardan Media.
- Podungge, E. salim., & Asmawati. (2017). Sistem Informasi Data Nilai Siswa Pada SMP Negeri 2 Bahodopi di Kabupaten Morowali. Jurnal Elektronik Sistem Informasi Dan Komputer, 3(1), 30–38. Retrieved from http://jesik.web.id/index.php/jesik/article/view /58/40
- Puspita, D., & Yuliana, E. (2016). Perancangan Aplikasi Pengolahan Data Nilai Siswa Sekolah Dasar Negeri 1 Jaya Sakti Menggunakan Visual Basic. JPGMI, 2(1), 44–53.
- Ramadan, R. (2018). Sistem Informasi Akademik Pada SMK Kesehatan VIA MEDIKA. Sinkron: Jurnal Dan Penelitian Teknik Informatika, 3(1), 153–158. Retrieved from https://jurnal.polgan.ac.id/index.php/sinkron/ar ticle/view/161
- Sommerville, I. (2011). *Software Engineering* (9th ed.). Massachusetts: Addison-Wesley.
- Winkel, W. S. (2009). *Pisikologi Pengajaran* (4th ed.). Jakarta: PT. Grasindo.





- Yasin, V. (2012). *Rekayasa Perangkat Lunak Berorientasi Objek*. Jakarta: Mitra Wacana Media.
- Akhmad. (2016). Manajemen Sekolah Dasar Islam Terpadu. Jurnal Ilmu Pendidikan, 22(1), 1–8. https://doi.org/10.17977/JIP.V22I1.8638
- Arikunto, S., & Yuliana, L. (2008). *Manajemen Pendidikan* (1th ed.). Yogyakarta: Aditya Media.
- Fathansyah. (2007). *Buku Teks Komputer Basis Data* (4th ed.). Bandung: Informatika.
- Hoffer, J. A., Ramesh, V., & Topi, H. (2011). *Modern Database Management* (10th ed.). New Jersey: Prentice Hall.
- Mulyasa, E. (2011). *Menjadi Kepala Sekolah Profesional* (11th ed.). Bandung: PT Remaja Rosdakarya.
- O'Brien, J. A. (2006). *Pengantar Sistem Informasi: Perspektif Bisnis dan Manajerial* (12th ed.). Jakarta: Salemba Empat.
- Paryati, & Murya, Y. (2008). *Sistem Informasi*. Yogyakarta: Penerbit Ardan Media.

- Podungge, E. salim., & Asmawati. (2017). Sistem Informasi Data Nilai Siswa Pada SMP Negeri 2 Bahodopi di Kabupaten Morowali. Jurnal Elektronik Sistem Informasi Dan Komputer, 3(1), 30–38. Retrieved from http://jesik.web.id/index.php/jesik/article/view /58/40
- Puspita, D., & Yuliana, E. (2016). Perancangan Aplikasi Pengolahan Data Nilai Siswa Sekolah Dasar Negeri 1 Jaya Sakti Menggunakan Visual Basic. *JPGMI*, 2(1), 44–53.
- Ramadan, R. (2018). Sistem Informasi Akademik Pada SMK Kesehatan VIA MEDIKA. Sinkron: Jurnal Dan Penelitian Teknik Informatika, 3(1), 153–158. Retrieved from https://jurnal.polgan.ac.id/index.php/sinkron/ar ticle/view/161
- Sommerville, I. (2011). *Software Engineering* (9th ed.). Massachusetts: Addison-Wesley.
- Winkel, W. S. (2009). *Pisikologi Pengajaran* (4th ed.). Jakarta: PT. Grasindo.
- Yasin, V. (2012). Rekayasa Perangkat Lunak Berorientasi Objek. Jakarta: Mitra Wacana Media.

